

TRUE MANUFACTURING CO., INC. • U.S.A. FOODSERVICE DIVISION • 2001 East Terra Lane • O'Fallon, Missouri 63366-4434 ph. 636.240.2400 • toll free 800.325.6152 • fax 636.272.2408 • parts fax 636.272.9471 • www.truemfg.com

PROJECT NAME		LOCATION	LOCATION			AIA #	
Ітем #		QTY		Model #			SIS #
SPEC SERIES [®]					S	rr1rp	T-2HS-1G-HC
			H HYDROCARBO	N REERIGERANT	Exterior	Stainle & side	ess steel door, front s.
models	-THRU SOLID HALF FRONT/GLASS REAR SWING DOORS REFRIGERATOR WITH HYDROCARBON REFRIGERANT nodels STR1RPT-2HS-1G-HC STA1RPT-2HS-1G-HC STG1RPT-2HS-1G-HC		Interior		ess steel side walls, back, door liner, & ceiling.		
		E			Shelving	1	erior kit option included Il section.
	-terms	=			S	TA1RP	T-2HS-1G-HC

STA1RPT-2HS-1G-HC				
Exterior	Stainless steel door, front & sides.			
Interior	Aluminum side walls & back. Stainless steel floor & ceiling.			
Shelving	(3) Heavy duty, crome plated, wire shelves per section.			

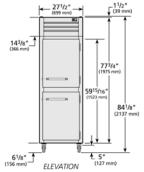
STG1RPT-2HS-1G-HC					
Exterior	Stainless steel door, with matching aluminum sides.				
Interior	Aluminum side walls & back. Stainless steel floor & ceiling.				
Shelving	(3) Heavy duty, PVC coated, wire shelves per section.				


SPECIFICATIONS					
Dimensions	in.	mm.			
Length	271⁄2	699			
Depth	361/8	918			
Height	77¾	1975			
Electrical	U.S.	International			
Horsepower	1⁄4	N/A			
Amps	3.8	N/A			
Voltage	115/60/1				
NEMA	5-15P				
Cord Length	9 ft.	2.74 M.			

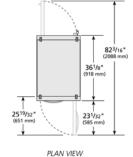


* Height does not include 6¹/₈" (156 mm) for castors or 6" (153 mm) for optional legs. Height does not include ¼" (7mm) for system mechanical components. † Depth does not include 11/2 for front & back door handles.

	-						
					ST	A1RPT-2HS	-1G-HC
	-ijene,	7	1		Exterior	Stainless steel o & sides.	door, front
		Ľ			Interior	Aluminum side Stainless steel f	
					Shelving	(3) Heavy duty, wire shelves pe	
] • 1	T					
		1			ST	G1RPT-2HS	-1G-HC
	· • [_]	I			Exterior	Stainless steel of matching alum	
					Interior	Aluminum side Stainless steel f	
		T			Shelving	(3) Heavy duty, wire shelves pe	PVC coatec er section.
	•	le ⁻			5	SPECIFICAT	IONS
		•			Dimension	s in.	mm
plan view					Length	271⁄2	699
					Depth	361/8	918
					Height	77¾	1975
(699 mm) ↓ ↓ (39 m	 39⁷ (100) 	7/16"			Electrical	U.S.	Internat
(699 mm) V (39 m		^{2 mm)} 36 ¹ /8" → 31" (^{918 mm)}	C	1	Horsepowe	er 1⁄4	N/A
14 ³ /8"			, ď		Amps	3.8	N/A
(300 mm)			0 0		Voltage	115/60/1	







Specifications subject to change without notice. Chart dimensions are rounded up to the nearest 1/8" (millimeters rounded up to the next whole number).

MADE WITH INNOVATION IN THE USA	Approvals	Available at
6/20 Printed in U.S.A.		

TRUE MANUFACTURING CO., INC. • U.S.A. FOODSERVICE DIVISION • 2001 East Terra Lane • O'Fallon, Missouri 63366-4434 ph. 636.240.2400 • toll free 800.325.6152 • fax 636.272.2408 • parts fax 636.272.9471 • www.truemfg.com

MODEL #



Ітем #

SPEC SERIES®

TIP

PASS-THRU SOLID HALF FRONT/GLASS REAR SWING DOORS REFRIGERATOR WITH HYDROCARBON REFRIGERANT

models

STR1RPT-2HS-1G-HC

STA1RPT-2HS-1G-HC STG1RPT-2HS-1G-HC

standard features

REFRIGERATION SYSTEM

- Factory engineered, self-contained, capillary tube system using environmentally friendly R290 hydrocarbon refrigerant that has zero (0) ozone depletion potential (ODP), & three (3) global warming potential (GWP).
- High capacity, factory balanced refrigeration system that maintains cabinet temperatures of 33°F to 38°F (.5°C to 3.3°C) for the best in food preservation.
- State of the art, electronically commutated evaporator and condenser fan motors. ECM motors operate at higher peak efficiencies and move a more consistent volume of air which produces less heat, reduces energy consumption and provides greater motor reliability.
- Top mounted refrigeration system with evaporator positioned out of food zone to maximize capacity.
- Electronic control.

CABINET CONSTRUCTION

- Insulation entire cabinet structure and solid door are foamed-in-place using a high density, polyurethane insulation that has zero ozone depletion potential (ODP) and zero global warming potential (GWP).
- 5" (127 mm) diameter plate castors locks provided on front set.

DOORS

 Glass door - "Low-E", double pane thermal insulated glass. Solid half doors - Stainless steel • Lifetime guaranteed bolt style door lock standard.

LOCATION

QTY

- Lifetime guaranteed heavy duty all metal working door handles.
- Positive seal self-closing doors with 120° stay open feature. Lifetime guaranteed external cam lift door hinges, four (4) per door section.
- Magnetic door gaskets of one piece construction, removable without tools for ease of cleaning.

LIGHTING

• LED interior lighting, safety shielded.

MODEL FEATURES

- Exterior digital temperature display, available with either °F or °C.
- Evaporator epoxy coated to eliminate the potential of corrosion
- Curb mounting ready.
- NSF/ANSI Standard 7 compliant for open food product.

ELECTRICAL

• Unit completely pre-wired at factory and ready for final connection to a 115/60/1 phase, 15 amp dedicated outlet. Cord and plug set included.

OPTIONAL FEATURES/ ACCESSORIES

(upcharge & lead times may apply)

- 6" (153 mm) standard legs.
- 6" (153 mm) seismic/flanged legs.
- 6" (153 mm) stainless steel legs.
- Additional shelves.

• Security package.

SHELVING KIT OPTIONS

- STR series kits factory installed at no charge. STA & STG series kits field installed, upcharge applies, lead times may apply.
- Kit #1: Nine (9) sets of #1 type tray slides and pilasters (field installed), bottom support of one (1) 18"L x 26"D (458 mm x 661 mm) pan or two (2) 14"L x 18"D (356 mm x 458 mm) pans.
- Kit #2: One (1) set half-section #2 steel rod tray slides and pilasters (field installed), rim support of one (1) 18"L x 26"D (458 mm x 661 mm) pan.
- Kit #3: Six (6) sets of universal type tray slides and pilasters (field installed), bottom support of one (1) 18"L x 26"D (458 mm x 661 mm) pan, two (2) 14"L x 18"D (356 mm x 458 mm) pans or two (2) 12"L x 20"D (305 mm x 508 mm) pans.
- Kit #4: Three (3) chrome shelves 26⁵/₆ "L x 21 %₆ "D (669 mm x 548 mm). Optional wall mounted shelf support pilasters (field installed) with four (4) shelf clips per shelf available; adjustable on ½" (13 mm) increments (must order at time of cabinet order).
- Additional kit option components available individually.

ıck



METRIC DIMENSIONS ROUNDED UP TO THE NEAREST WHOLE MILLIMETER SPECIFICATIONS SUBJECT TO CHANGE WITHOUT NOTICE

Model	Elevation	Right	Plan	3D	Ba
ST()1RPT-2HS-1G-HC					
			•		

AIA #